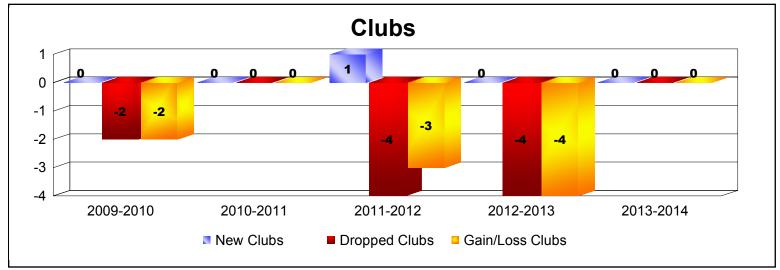
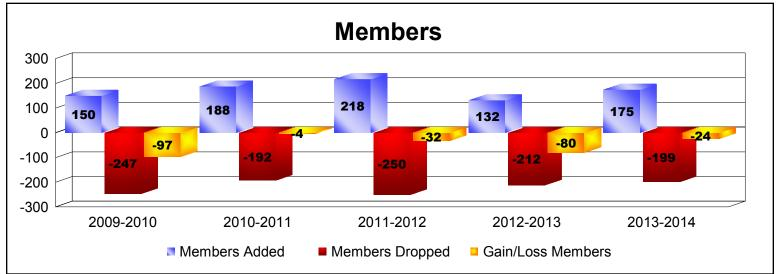
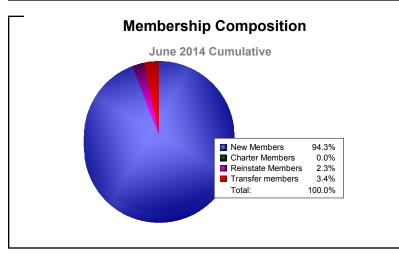
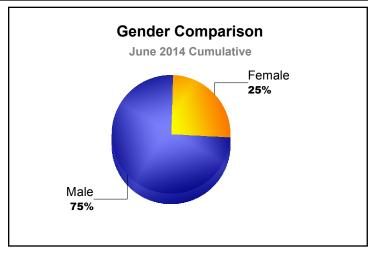
District 26 M2 As of June 2014 Cumulative

Year	New Clubs	Dropped Clubs	Gain/ Loss Clubs	New Members	Charter Members	Reinstate Members	Transfer Members	Total Member Added	Total Members Dropped	Gain/ Loss Members
2009-2010	0	-2	-2	119	15	7	9	150	-247	-97
2010-2011	0	0	0	163	0	18	7	188	-192	-4
2011-2012	1	-4	-3	119	51	38	10	218	-250	-32
2012-2013	0	-4	-4	116	0	8	8	132	-212	-80
2013-2014	0	0	0	165	0	4	6	175	-199	-24
Average	0	-2	-2	136	13	15	8	173	-220	-47









MBR0065 Page 1 of 1 9/2/2014 12:31:14PM